ScienceDirect

Cite this article as: Rare Metal Materials and Engineering, 2018, 47(3): 0754-0758.

ARTICLE

Effect of Catalysts on Hydrolysis Hydrogen Release of Sodium Borohydride

Zheng Xueping¹, Guo Maowen¹, Liu Chunrong¹, Liu Chao¹, Liu Shenglin¹, Li Ping², Lu Zhuorui¹, Tu Zengqiang¹

¹ Chang'an University, Xi'an 710061, China; ² University of Science and Technology Beijing, Beijing 100083, China

Abstract: The hydrolysis process of NaBH₄ using mixed catalyst Co_2B/Pr_6O_{11} was studied by a drainage method. The results show that the effects of the ratios of Co_2B to Pr_6O_{11} and the amount of mixed catalyst Co_2B/Pr_6O_{11} on the amount of hydrogen release of NaBH₄ are very obvious. When the doping amount is varied between 1% and 6%, the hydrogen release rate of doped samples increases firstly and then decreases as the doping amount increases. Conversely, the effect of the amount and the ratio of mixed catalyst Co_2B/Pr_6O_{11} on the hydrogen desorption amount of NaBH₄ is not obvious. However, after NaBH₄ is catalyzed by the mixed catalyst Co_2B/Pr_6O_{11} on the hydrogen desorption amount of the sample is obviously changed and the hydrogen desorption amounts of most samples are between 410 and 525 mL. In all samples, the one doped with 4% (70%Co₂B/30%Pr₆O₁₁) has the maximum hydrogen release rate of 540 mL/min and the maximum hydrogen desorption amount of 540 mL (12.1 wt%).

Key words: NaBH₄; mixed catalyst; amount of hydrogen desorption; hydrogen release rate

Nowadays, the demand for energy is growing, but the extensive use of traditional fossil fuels has led to energy shortages and environmental pollution. In order to meet the requirements of the international community and to achieve sustainable development of the national economy, finding the new environmentally friendly energy to replace the traditional fossil fuels has become a strategic issue^[1]. Hydrogen is a clean secondary energy carrier, and it has many advantages, for example: efficient, non-pollution, renewable, high conversion rate and wide variety of sources, so hydrogen is one of the most promising clean energy to solve the demanding problem for the future. In the practical application of hydrogen energy, the preparation technology of hydrogen energy has become one of the key issues that need to be resolved. Among all the preparative techniques of hydrogen, because of its convenience, utility, and high efficiency, hydrolysis of NaBH4 became one of the best method to produce hydrogen energy for the proton exchange membrane fuel cell (PEMFC).

 $NaBH_4$ is a commonly used reducing agent in chemical industry, which was first compounded by Schlesinger and Brown^[2]. In the 1950s and 1960s, Schlesinger and Brown realized that $NaBH_4$ has a potential use, so they researched a lot about hydrogen generation by hydrolysis reaction of $NaBH_4^{[3]}$. The study from Schlesinger and Brown found that, $NaBH_4$ has a hydrolysis reaction in water but it is very stable in aqueous alkali. Under the effect of an appropriate catalyst, $NaBH_4$ solution has hydrolysis reaction and releases hydrogen, and the hydrolysis reaction is shown as follows:

$$NaBH_4 + 2H_2O \xrightarrow{cat} 4H_2 + NaBO_2$$
(1)

Experiments show that when the ratio is $(25\%\sim30\%)$ NaBH₄ + $(75\%\sim80\%)$ H₂O, then the hydrogen storage capacity of NaBH₄ can reach to 5.3 wt%~6.35 wt%.

In order to improve the dehydriding performance of NaBH₄, a large number of studies focused on how to find a better catalyst. For example, Japanese Kojima^[4] team from Toyota R & D Center studied the effect of transition metal on the

Received date: March 14, 2017

Foundation item: National Natural Science Foundation of China (50806007); Shanxi National Science Foundation (2014JM7262); Chang'an University School Fund (310831163501)

Corresponding author: Zheng Xueping, Ph. D., Associate Professor, School of Materials Science and Engineering, Chang'an University, Xi'an 710061, P. R. China, Tel: 0086-29-82337340, E-mail: zhengxueping2004@163.com

Copyright © 2018, Northwest Institute for Nonferrous Metal Research. Published by Elsevier BV. All rights reserved.

catalytic activity of the preparation of hydrogen from NaBH₄, using a supercritical method to produce the transition metal (Pt, Rh, Ru, Pd, Ni, Fe) catalyst, which is loaded by TiO₂. The result shows that in the transition metal catalysts, the highest hydrogen production rate belongs to Pt-TiO₂ catalyst. Based on the one-component metal catalysts, Krishnan and others ^[5] further investigated PtRu bimetallic catalyst. Compared with single-component Pt or Ru catalyst, when using the 5 wt% and 10 wt% NaBH₄ solutions as raw materials, the activity has been nearly doubled. In addition, Schlesinger and others ^[3] first studied FeCl₂, CoCl₂, NiCl₂, CuCl₂ catalysts and found that CoCl₂ has the best catalytic performance. In addition to the precious metal catalysts [6,7], the transition metal salt solution catalysts ^[8,9], have also been rapidly developed recently, such as Ni-B and Co-B^[10-12] catalysts. In these catalysts, Co-B has been favored by researchers for its excellent catalytic performance. In this background, the present paper researched the mixed catalyst Co₂B/Pr₆O₁₁ and mainly analyzed the effect of different proportions and the amount of the mixed catalyst on the performance of hydrolysis hydrogen desorption of NaBH₄ at room temperature.

1 Experiment

1.1 Catalyst preparation

Preparation of the catalyst consisted of two steps, the first step was the preparation of Co_2B , and the second step the preparation of Co_2B/Pr_6O_{11} .

In the preparation of Co_2B , firstly, 2 g sodium borohydride (NaBH₄) and 7 mL aqueous alkali were added in the three-caliber flask, and then 0.2 g cobalt chloride (CoCl₂) fully was dissolved in the water. At the end, the CoCl₂ solution was added into the NaBH₄ solution. The reaction in the three-caliber flask is as follows:

$$CoCl_2 + 2NaBH_4 + 3H_2O \rightarrow 6.25H_2 + 0.5Co_2B + 2NaCl+1.5HBO_2$$
 (2)

When the reaction completely finished, the mixture was taken out from the flask; then the mixture was filtered and dried; finally the Co_2B was obtained. Then a right amount of Co_2B and Pr_6O_{11} sample was weighed and put into a sample bottle, which had mill balls in it. The sample bottle was shaked by hands. The ratio of the mixture to the mill ball was 1:40, and the mass percentage of Co_2B and Pr_6O_{11} were 40%:60%, 50%:50%, 60%:40%, 70%:30% and 80%:20%.

1.2 Preparation of an alkaline solution of NaBH₄

At first, 0.2 g NaOH was added in a small beaker containing 4 mL water, and then 0.4 g NaBH₄ was added in the alkaline solution to prepare an alkaline solution of NaBH₄.

1.3 Hydrolysis hydrogen desorption of sodium borohydride (NaBH₄)

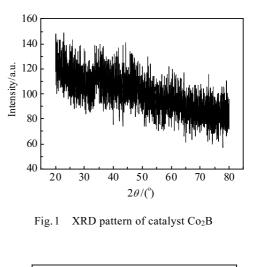
The weighed mixed catalyst Co_2B/Pr_6O_{11} was firstly added in the three-caliber flask, and then injected into 2 mL

alkaline solution (in process 2). The three-caliber flask was covered rapidly by the cork, and put in a 30 °C thermostat water bath. The amount of discharged hydrogen was measured, and the time of hydrogen desorption was obtained by the drainage method. Then the curve of hydrogen desorption capacity and hydrogen desorption time was drawn. Different ratios of the amount of mixed catalyst Co_2B/Pr_6O_{11} on the influence of the hydrogen desorption capacity of sodium borohydride were analyzed.

2 Results and Discussion

In this work, the phases of the catalysts Co_2B and Pr_6O_{11} were analyzed by XRD (Fig.1 and Fig.2). The result from Fig.1 is similar to that reported by A. Corrias^[13]. According to Fig.2, it is easy to find that there are not other phases except for Pr_6O_{11} .

Fig. 3 shows relations between hydrogen desorption amount and time of NaBH₄ doped with different amount of $40\%Co_2B/60\%Pr_6O_{11}$. As seen in Fig. 3, hydrogen desorption amount of sodium borohydride and time has a linear relation. As the amount of mixed catalyst $40\%Co_2B/$ $60\%Pr_6O_{11}$ increases, the hydrogen release rate of NaBH₄ becomes significantly faster.



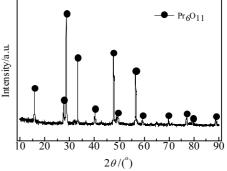


Fig. 2 XRD pattern of catalyst Pr₆O₁₁

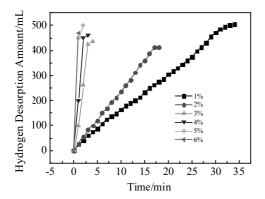


Fig. 3 Relations between hydrogen desorption amount and time of NaBH₄ doped with different amount of 40%Co₂B/60%Pr₆O₁₁

When the amount of $40\%Co_2B/60\%Pr_6O_{11}$ reaches to 5%and 6%, the hydrogen release rate of NaBH₄ is maximum and the two doped samples have the same hydrogen release rate; the whole desorption process requires only 1 min. Among all the doped samples, the sample doped with 1%and 5% mixed catalyst $40\%Co_2B/60\%Pr_6O_{11}$ has the largest desorption amount, 505 mL (11.3 wt%). In contrast, the hydrogen desorption amount of other samples are much lower than them.

Fig.4 shows the relationship between the hydrogen desorption amount and time of NaBH₄ doped with 1%~6% mixed catalyst 50%Co₂B/50%Pr₆O₁₁. In all the doped samples, the sample doped with 5% mixed catalyst 50%Co₂B/50%Pr₆O₁₁ has the maximum hydrogen desorption amount, 500 mL (11.2 wt%). The sample doped with 3% mixed catalyst 50%Co2B/50%Pr6O11 has the minimum hydrogen desorption amount, only 410 mL (9.2 wt%). Comparing the hydrogen release rate of all the samples, it is easy to find that all the hydrogen release rate of the doped samples and the sample doped with mixed catalyst $40\%Co_2B/60\%Pr_6O_{11}$ have the similar regular pattern, i.e, with the increase of the doping amount, all the hydrogen release rate of the samples presents an obvious increasing trend, and the samples doped with 5% and 6% catalyst have the maximum hydrogen release rate. The entire desorption process only takes a very short time, less than 1 min. The sample doped with 1% catalyst has the minimum hydrogen release rate, and the desorption time reaches 14 min.

In the following experiments, the effect of amount of the mixed catalyst $60\%Co_2B/40\%Pr_6O_{11}$ on the hydrogen desorption amount and release rate has been studied. The result is shown in Fig.5. With the increase of the doping amount, the hydrogen release rate of NaBH₄ presents a remarkable decreasing process after a very fast increase. And the samples doped with 3%, 4% and 5% mixed catalyst

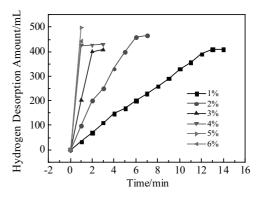


Fig. 4 Relations between hydrogen desorption amount and time for NaBH₄ doped with different amount of 50%Co₂B/ 50%Pr₆O₁₁

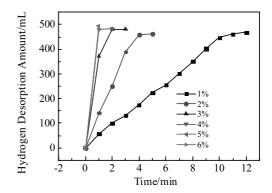


Fig. 5 Relations between hydrogen desorption amount and time of NaBH₄ doped with different amount of 60%Co₂B/ 40%Pr₆O₁₁

have the same hydrogen release rate in the first 30 s, the amounts of hydrogen release are also very close, but the hydrogen release rates of other samples are significantly lower than these three doped samples. In particular, the desorption time of the sample doped with 1% catalyst reaches 12 min, much longer than the time of the samples doped with 3%, 4% and 5% catalyst.

Fig.6 shows the curve of the hydrogen desorption amount and time of NaBH₄ doped with mixed catalyst $70\%Co_2B/$ $30\%Pr_6O_{11}$. Obviously, with the increase of the mixed catalyst doping amount, the hydrogen desorption amount of the sample first increases and then decreases. When the amount of the catalyst is 4%, the hydrogen desorption amount and release rate of the samples reach maximum, 540.00 mL (12.1 wt%) and 540.00 mL/min, respectively. When the doping amount of the catalyst is 5%, the hydrogen desorption amount and release rate all have an obvious decrease. In all the samples, when the doping amount of the catalyst is 1% the hydrogen desorption amount and release rate is minimum, 345 mL (7.7 wt%) and 23.00 mL/min, respectively.

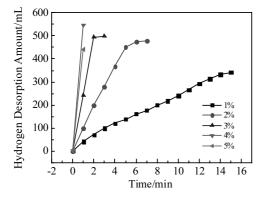


Fig. 6 Relations between hydrogen desorption amount and time of NaBH₄ doped with different amount of $70\%Co_2B/$ $30\%Pr_6O_{11}$

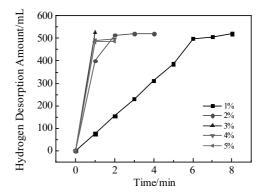


Fig. 7 Relations between hydrogen desorption amount and time of NaBH₄ doped with different amount of $80\%Co_2B/20\%Pr_6$

 Table 1
 Hydrogen desorption amount and release rate of NaBH₄ doped with different catalysts

Tuble 1 Hydrogen desorption amount and release rate of Aubrit doped with amorene eatingsts						
Hydrogen desorption amount and release rate	Amount of mixed catalyst $Co_2B/Pr_6O_{11}/\%$	40%Co ₂ B/ 60%Pr ₆ O ₁₁	50%Co ₂ B/ 50%Pr ₆ O ₁₁	60%Co ₂ B/ 40%Pr ₆ O ₁₁	70%Co ₂ B/ 30%Pr ₆ O ₁₁	80%Co ₂ B/ 20%Pr ₆ O ₁₁
Hydrogen desorption amount/mL	1	505	417	475	345	520
	2	420	475	465	474	525
	3	435	410	482	495	525
	4	460	437	482	540	495
	5	505	500	495	440	485
	6	470	454	480	-	-
Hydrogen release rate/mL∙min ⁻¹	1	15.15	29.79	39.58	23.00	65.00
	2	23.33	67.86	93.00	67.71	131.75
	3	108.75	136.67	160.67	165.00	525.00
	4	153.33	145.67	241.00	540.00	247.50
	5	252.50	500.00	495.00	.440.00	242.50
	6	470.00	454.00	480.00	-	-
Maximum of hydrogen desorption/mL	2	-	-	-	-	527
	5	505	500	495	540	-
Maximum of hydrogen release rate/mL·min ⁻¹	5	252.50	500.00	495.00	540.00	525.00

Fig.7 shows the curve of the hydrogen desorption amount and time of the samples doped with $1\%\sim5\%$ mixed catalyst $80\%Co_2B/20\%Pr_6O_{11}$. Compared with other samples doped with mixed catalyst, the hydrogen release rate of the sample doped with 1% mixed catalyst $80\%Co_2B/20\%Pr_6O_{11}$ is much faster and the hydrogen desorption amount is also higher. Moreover, according to Fig.5, the samples doped with 3%, 4% and 5% mixed catalyst have the similar hydrogen release rate in the first 1 min. Comparing the hydrogen release rates of all the samples, it is easy to find that with the increase of the mixed catalyst amount, the hydrogen desorption amount first increases and then decreases. When the mixed catalyst amount reaches 2% and 3%, the hydrogen desorption amount reaches the maximum, 525.00 mL/min.

As can be seen from Table 1, when the mixed catalyst is $70\% \text{ Co}_2\text{B} + 30\%\text{Pr}_6\text{O}_{11}$ and the amount is 4%, NaBH₄ has the maximum hydrogen desorption amount, 540 mL (12.1

wt%); when the catalyst is $60\%Co_2B+40\%Pr_6O_{11}$ and the amount is 5%, NaBH₄ has the maximum hydrogen release rate, 495 mL/min.

3 Conclusions

1) The hydrogen release rate of NaBH₄ is affected by the amount and the ratio of mixed catalyst Co_2B/Pr_6O_{11} . When the doping amount is varied between 1% and 6%, the hydrogen release rate of doped mixed catalyst samples increases firstly and then decreases as the doping amount increases. Conversely, the effect of the amount and the ratio of mixed catalyst Co_2B/Pr_6O_{11} on the hydrogen desorption amount of NaBH₄ is not obvious. However, after NaBH₄ is catalyzed by the mixed catalyst Co_2B/Pr_6O_{11} , the hydrogen desorption amount of the sample is obviously changed. Changing the amount and ratio of mixed catalyst, the hydrogen desorption amounts of doped NaBH₄ samples are between 345 and 540 mL, and the hydrogen desorption amounts of most samples are between 410 and 525 mL.

2) In all samples doped with mixed catalyst Co_2B/Pr_6O_{11} , the hydrogen desorption performance of the sample doped with 4% (70%Co_2B/30%Pr₆O_{11}) is significantly better than that of other samples. It has the maximum hydrogen release rate 540 mL/min and the maximum hydrogen desorption amount 540 mL (12.1 wt%). In contrast, the sample doped with 1% (70%Co_2B/30%Pr₆O_{11}) has the worst hydrogen desorption amount 345 mL (7.7 wt%), and the hydrogen release rate of the sample doped with 1% (40%Co_2B/60%Pr₆O_{11}) is the lowest only 15.15 mL/min.

References

- Gong Jinming, Liu Daoping. Natural Gas Chemical Industry [J], 2010(5): 71
- 2 Schlesinger H I, Brown H C, Finholt A E. J Am Chem Soc[J], 1953, 75: 205
- 3 Schlesinger H I, Brown H C, Finholt A E *et al. J Am Chem Soc*[J], 1953, 75: 215
- 4 Kojima Y, Suzuki K, Fukumoto K *et al. International Journal of Hydrogen Energy*[J], 2002, 27: 1029

- 5 Krishnan Palanichamy, Yang Tae-Hyun, Lee Won-Yong et al. J Power Sources[J], 2005, 143: 17
- 6 Kim I, Bong S, Woo S et al. International Journal of Hydrogen Energy[J], 2011, 36: 1803
- 7 Zou Y C, Huang Y M, Li X et al. International Journal of Hydrogen Energy[J], 2011, 36: 4315
- 8 Fan Meiqiang, Liu Shu, Sun Wenqiang *et al. Department of* Materials Science and Engineering[J], 2012, 46: 203
- 9 Delmas J, Laversenne L, Rougeaux I et al. International Journal of Hydrogen Energy[J], 2011, 36: 2145
- 10 Zhao J, Ma H, Chen J. International Journal of Hydrogen Energy[J], 2007, 32: 4711
- 11 Fernandes R, Patel N, Miotello A. *Applied Catalysis B: Environmental*[J], 2009, 92: 68
- 12 Xu D Y, Wang H Z, Guo Q J et al. Fuel Processing Technology[J], 2011, 92: 1606
- 13 George N Glavee, Kenneth J Klabunde, Christopher M Sorensen et al. Langmuir[J], 1992(8): 771

催化剂对 NaBH₄ 水解放氢的影响

郑雪萍¹,郭茂文¹,刘春荣¹,刘 超¹,刘胜林¹,李 平²,鲁卓睿¹,涂增强¹

(1. 长安大学, 陕西 西安 710061)

(2. 北京科技大学,北京 100083)

摘 要:通过排水法研究了采用混合催化剂Co₂B/Pr₆O₁₁的硼氢化钠的水解过程。Co₂B与 Pr₆O₁₁的比例和混合催化剂Co₂B/Pr₆O₁₁的加入 量对硼氢化钠放氢量的影响非常明显。当掺杂量在1%~6%之间变化时,试样的放氢速率随着掺杂量先增加后减少。相比之下,混合催 化剂Co₂B/Pr₆O₁₁的加入量以及混合比例对NaBH₄的放氢量的影响并不明显。然而,NaBH₄被Co₂B/Pr₆O₁₁催化后,硼氢化钠的放氢量明显 被改变了,所有的掺杂试样的放氢量在410~525 mL之间。在所有试样中,掺杂量4%的(70%Co₂B/30%Pr₆O₁₁)试样具有最大的放氢速率 540 mL/min和最大的放氢量540 mL。

关键词: NaBH4; 混合催化剂; 放氢量; 放氢速率

作者简介:郑雪萍,女,1975 年生,博士,副教授,长安大学材料学院,陕西 西安 710061,电话: 029-82337340, E-mail: zhengxueping2004@163.com